ACADMiN Online Admission User Manual



Disclaimer- The appearance of the Form and the Fields in the Form may vary based on the individual configurations/settings made by the College or Admin Staff.

	ACADMiN	[Online	Admission User Man	ual
Click " <u>Apply</u>	Fresh " to fill	New F	Registration Forn	n.
	calındar Session: 2020 2020 - 2	2021 •		
2 PROGRAM/CAMPUS	교 APPLY FRESH 오 CONTINUE	PARTIALLY FILL	ED FORM (2020)	ER PROGRAM WITH PREVIOUS FORM DETAILS OF (2020)
3 PERSONAL DETAILS	APPLY FRESH			
4 EDUCATION DETAILS	TITLE *		APPLICANT'S FIRST NAME *	APPLICANT'S SURNAME/LAST NAME
5 UPLOAD DOCUMENTS	Select Title	•	Enter Applicant's First Name	Enter Applicant's Surname/Last Name
6 PAYMENT	MOBILE No. * Mobile No.		EMAIL ID * a@mail.com	
7 FINISH	NOTE: Mobile number and En	nail entered h	ere will be used for all Communication	S
				SUBMIT

Fill the **BASIC INFORMATION TAB** by entering Name, Mobile Number and Email-Id. And Click on **SUBMIT**

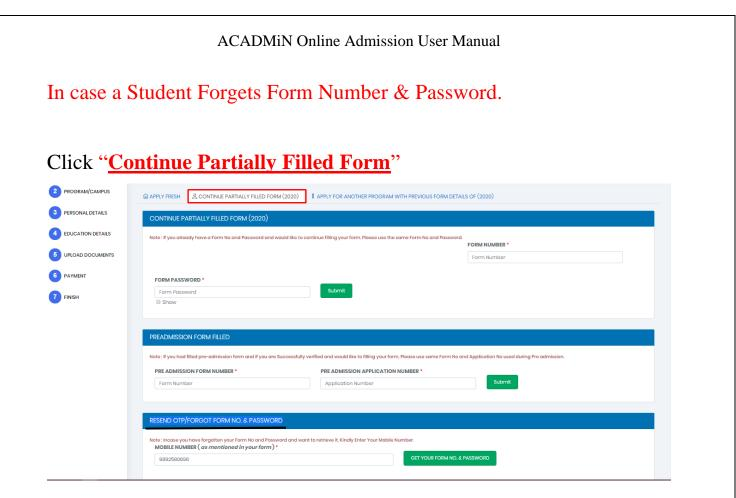
Note: Please enter valid email id and phone number, as it can be future used for forget password/applying to another course.

	ACADMiN Online Admission User Manual	
	Please Note Your Form Number and Password For Future Use.	
	Form Number : 200000043	
	Password : CWB8wcV+	
	NEXT	
lote de	own the Form Number and Password. And Click "NEXT"	".
		•
'orm N	Number and Password will be sent to entered Email Id.	
'orm N		
'orm N	Number and Password will be sent to entered Email Id. Form Number And Password Index x	
Form N	Form Number And Password Inbox × Online Admissions <acadmin@acadmin.in></acadmin@acadmin.in>	
0	Form Number And Password Inbox × Online Admissions <acadmin@acadmin.in> to me *</acadmin@acadmin.in>	EENSHOT O
0	Form Number And Password Inbox × Online Admissions <acadmin@acadmin.in> to me * Dear AMIT A,</acadmin@acadmin.in>	
0	Form Number And Password Inbox × Online Admissions <acadmin@acadmin.in> to me * Dear AMIT A, Please Note Your Form Number and Password For Future Use.</acadmin@acadmin.in>	
0	Form Number And Password Inbox × Online Admissions <acadmin@acadmin.in> to me * Dear AMIT A, Please Note Your Form Number and Password For Future Use. Form Number : 200000043</acadmin@acadmin.in>	
0	Form Number And Password Inbox × Online Admissions <acadmin@acadmin.in> to me * Dear AMIT A, Please Note Your Form Number and Password For Future Use.</acadmin@acadmin.in>	
0	Form Number And Password Inbox × Online Admissions <acadmin@acadmin.in> to me * Dear AMIT A, Please Note Your Form Number and Password For Future Use. Form Number : 200000043</acadmin@acadmin.in>	
0	Form Number And Password Inbox × Online Admissions <acadmin@acadmin.in> to me * Dear AMIT A, Please Note Your Form Number and Password For Future Use. Form Number : 200000043 Password : CWB8wcV+</acadmin@acadmin.in>	
0	Form Number And Password online Admissions <acadmin@acadmin.in> to me * Dear AMIT A, Please Note Your Form Number and Password For Future Use. Form Number : 200000043 Password : CWB8wcV+</acadmin@acadmin.in>	
0	Form Number And Password online Admissions <acadmin@acadmin.in> to me * Dear AMIT A, Please Note Your Form Number and Password For Future Use. Form Number : 200000043 Password : CWB8wcV+</acadmin@acadmin.in>	

If Student have filled the form partially, then the student can continue the form filling from where he/she has left.

Click "Continue Partially Filled Form"

ote : If you already have a Form No	and Password and would like to continue filling your forn	n. Please use the same Form No and Password.
FORM NUMBER *	FORM PASSWORD *	
Form Number	Form Password	Submit
1	Show	



RESEND OTP/FORGOT FORM NO. & PASSWORD

9892580696 Your Form Number and Password Have Been Mailed AXXXXXXXXQFAXXXXXXXXXXXXXXXXXXXX.COM.	GET YOUR FORM NO. & PASSWORD
	ed On The Mentioned Email Address :-
nter " <mark>Mobile Number</mark> "	\mathbf{h}
Cl	lick on " <u>Get Your Form No. & Password</u>

A Screenshot of Email received to retrieve form no. and password.

Retrieve Your Form Number And Password Inbox ×



Online Admissions <acadmin@acadmin.in> to me -

Dear Applicant, Below is Your Requested Form Number and Password. Applicant Name : AMIT A Form Number : 200000043 Password : CWB8wcV+ Applied For Programme/Class : NO COURSE SELECTED Form Status : INCOMPLETE FORM

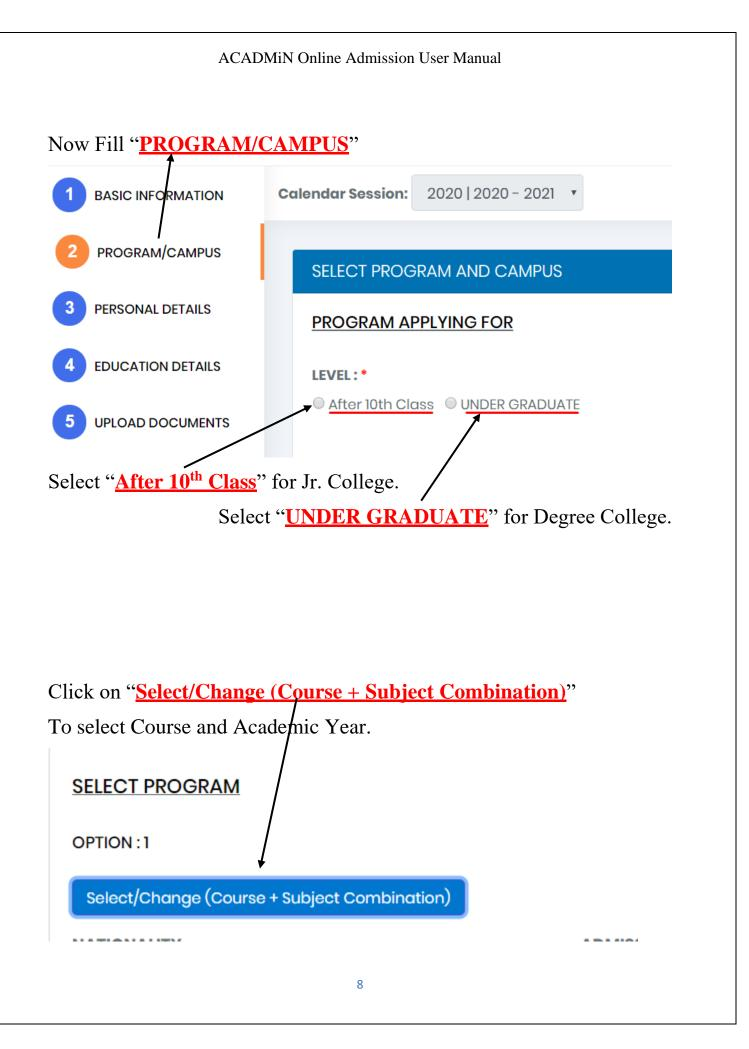
Student who wish to apply for 2 different courses, can apply HERE.

Note: For example, if you have finished applying for B.COM and you wish to submit or apply for another course let's say B.M.S., you should use this option. Here you will not have to fill the entire form again specifically the personal details but course selection and new form payment would be applicable.

After filling a form for a course, student can use same Form Number and Password to fill another form in different Course.

	D FORM (2020)	DGRAM WITH PREVIOUS FORM DETAILS OF (2020)
APPLY FOR ANOTHER PROGRAM WITH P	REVIOUS FORM DETAILS OF (2020) (OPTIC	DNAL)
If you have already filled an Online Application For number and password. This will facilitate auto ger YOUR PREVIOUS FORM NUMBER *	rm for (2020) and wish to fill another form for a differ neration of data already captured YOUR PREVIOUS FORM PASSWORD *	rent program, please provide your previous form
200000043	Show	Submit
Inter "Form Number"	Enter " Password "	Click "Submit"

Note: Use the same Form Number and Password which student used to fill first form.



Click on "Select Discipline to View / Choose Programs" to select Branch

	Click in "	Select Aca	<u>demic Yea</u>	
Select Program				
Select Discipline to View / Choose				
Programs * Select Branch				
Select Program *		Select Acader	nic Year *	
Select Course	• Select Academic Ye			
ck " <mark>Select Program</mark> " to select C	Course Click " <mark>SA</mark>		ave Details	
		/	eck Eligibil	

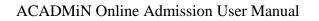
Select Subjects from Subject Group Name. (Only Available for Courses with Elective Subjects.)

	Click Here to Select	<u>t Subjects</u>	
ıram *		Select Academic Ye	ar *
r of Arts - (B.A)	/	• FY	•
Sr No.	Subject Group Name		
1:	1		
1	LANGUAGE		
2	COMPULSORY SUB		
3	OPTIONAL SUB		
2:			
1	LANGUAGE 🗆		
2	COMPULSORY SUBJECT 🗹		
3	OPTIONAL SUBJECT		
	Image: relation of Arts - (B.A) Sr No. I: 1 2 3 2: 1 2 2 1 2	yram * r of Arts - (B.A) Subject Group Mame Sr No. Subject Group Mame 1 LANGUAGE 2 COMPULSORY SUB 3 OPTIONAL SUB 2: LANGUAGE 1 LANGUAGE 2: COMPULSORY SUB 2 COMPULSORY SUB 2 COMPULSORY SUB	Image: Property of Arts - (B.A) FY Sr No. Subject Group Name Image: Provide P

Click "<u>SAVE</u>"

Details

Select " <u>NATIONALITY</u> ".	Sele	ect "ADMISSION	N CATEGORY"
NATIONALITY	A	DMISSION CATEGORY	
Select Nationality	•	Select Admission Categ	gory 🔻
HOSTEL ACCOMODATION O Yes No			SAVE & CONTINUE
Select "HOSTEL ACCOMODA	ATIC	<u>)N</u> "	
	10		
	10		



Note: For Student who are filling SY/TY Form, please use below tab. (Not for new admission)

Click "<u>Here</u>" for Existing Student.

Please tick if you are an existing student of this college. (NOTE: NEW/FRESH Student do not use this option.)

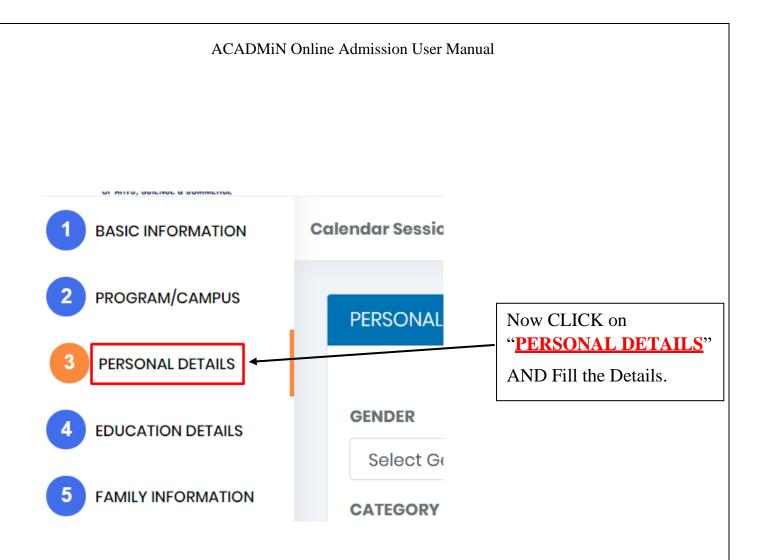
By Enter number and validating it, All your previous record with the college will be filled in the FORM.

HOSTEL ACCOMODATION I Yes INO		
Please tick if you are an existing student of this college. (NOTE: NEW/FRESH Student do not use this option.)	1	
UNIQUE ID/ACADMIN ID/ AADHAR CARD NUMBER *	_	
	Valida	ate
	SAVE &	CONTINUE
Enter "Aadhar Number or Unique Id or Acadmin Id"	Here	
C	lick " <mark>Va</mark>	lidate"

System will check whether your data is present or no.

Note: You will find unique ID in your ID card, mobile app login or you may contact the Institute for the same.

Click on "SAVE & CONTINUE"



Enter all the Personal Details.

GENDER Select Gender	MARITAL STATUS	MOTHER TONGUE	I	03/05/2019
CATEGORY	CASTE	. Modilo Toligdo	SUB-CASTE	00,00,200
Select Category	• Select Caste	v	Sub-Caste	
RELIGION	BLOOD GROUP			
Select Religion	• Select Blood	Group •		
FULL NAME (Name As Per Las	t Qualifying Examination Markshee	e)		
FULL NAME (Name As Per Last	Qualifying Examination Marksheet)			
FULL NAME (In Devnagri Forn	ı)			

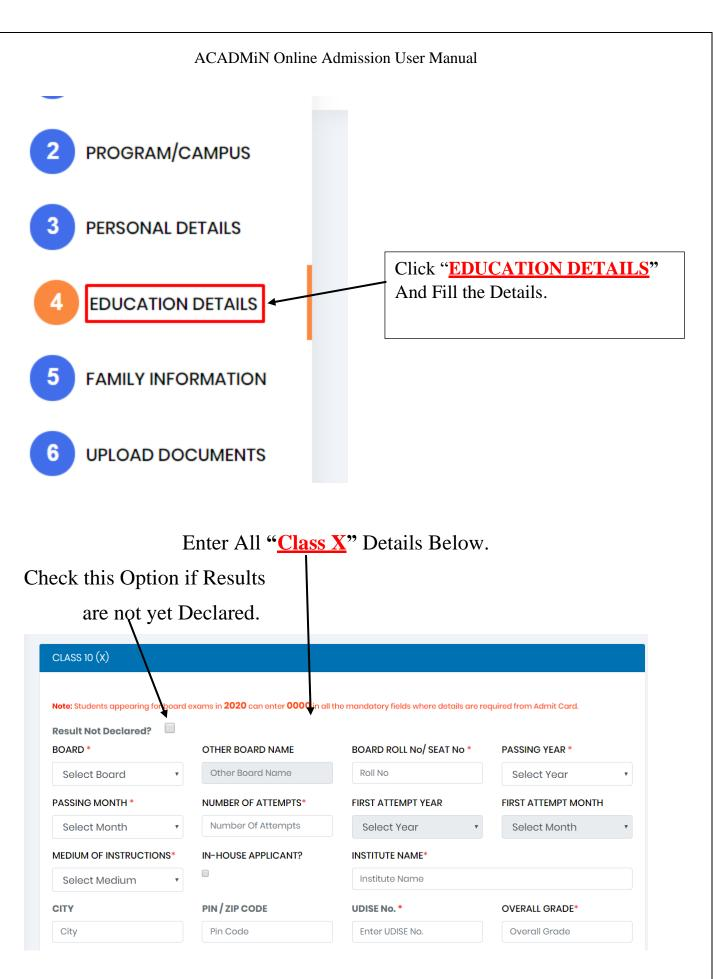
To convert name into Devnagri Format "Click Here".

Here you have to enter your full name in Devanagari format. We have provided you a <u>link</u>, which takes you to the new tab, where you can enter your name and generate the Devanagari format text. Upon getting the text in Devanagari format kindly copy paste it in the box here.

ACADMiN Online Admission User Manual

After Filling All the Details Click "SAVE And CONTINUE"

	CORRESPONDENCE ADDRESS FOR ALL COMMUNICATION RELATED TO YOUR ADMISSION			PERMANENT/NATIVE ADDRESS	
ADDRESS: *	Correspondence Address		ADDRESS:	Permanent Address	
COUNTRY: *	Select Country	//	COUNTRY:	Select Country	//
CITY: *	Enter City		CITY:	Enter City	
PIN No: *	Enter Pincode		PIN No:	Enter Pincode	
	any chronic ailment or disability en suspended, dismissed or put on academic prot		t Option It any school or colleg	Select Disability	
Select Option	Ŧ				
ADHAR CARD No					
Enter Aadhaar Carc	1 No				

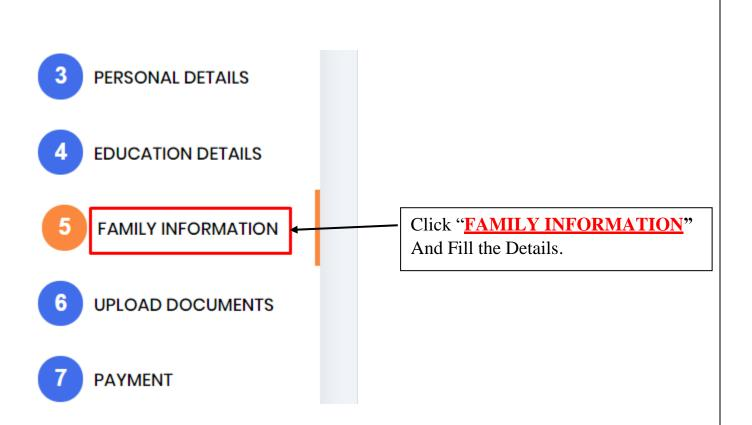


	ACAL)MiN Onli	ine Admission I	User N	Aanual		
	Enter A	All " <mark>Cla</mark>	ss 12 th " Det	tails	Belov	W.	
neck this Opti-	on if Res	ults					
are not y	et Declar	ed.					
CLASS 12 (XII)/DIPLOMA							
Note: Students appearing for board exc	ims in 2020 can enter 0 0	000 in all the mandate	invited swhere details are require	d from Admi	it Card		
Result Not Declared?							
BATCH/STREAM *		BOARD*			OTHER BOA	ARD NAME	
Batch Name		Select Board		▼ Other Board Name			
SEAT No*		PASSING YEAR*			PASSING M	IONTH*	
Seat No		Select Year		•	Select Month		•
NUMBER OF ATTEMPTS*	FIRST ATTEM	IPT YEAR	FIRST ATTEMPT	NONTH		MEDIUM OF INSTRUCTIONS*	
Number Of Attempts	Select Ye	ear (Select Month 	n	*	Select Medium	•
IN-HOUSE APPLICANT?	INSTITUTE N	AME*				СІТҮ	
	Institute No	ame				City	
PIN / ZIP CODE	OVERALL GR	ADE*	TOTAL MARKS O	BTAIN*		OVERALL TOTAL MARKS*	
Pin Code	Overall Gre	ade	Marks Obtain			Overall Total Marks	
AGGREGATE PERCENTAGE*	UDISE No. *		MARKING SYST				
	ODISE NO.		MARKING ST ST	E141			

Enter All "<u>GRADUATION</u>" Details Below.

GRADUATION DETAILS						
NAME OF DEGREE*	Degree Name					
MEDIUM OF INSTRUCTIONS*	© ENGLISH © GUJARATI © HINDI © MARATHI © URDU					
SUBJECT OF SPECIALIZATION	Subject Of Specialization					
DURATION OF DEGREE*	Select Duration					
DISCIPLINE	Select Discipline					
MODE OF STUDY	FullTime PartTime Correspondence					
GRADUATION YEAR ATTENDED*	◎ PURSUING ◎ COMPLETED					
	From: To:					
	From Year To Year 🔻					
UNIVERSITY ENROLLMENT NO./PRN NO.*	Enrollment No					
IN-HOUSE APPLICANT?	0					

After Filling All the Details Click "SAVE And CONTINUE"



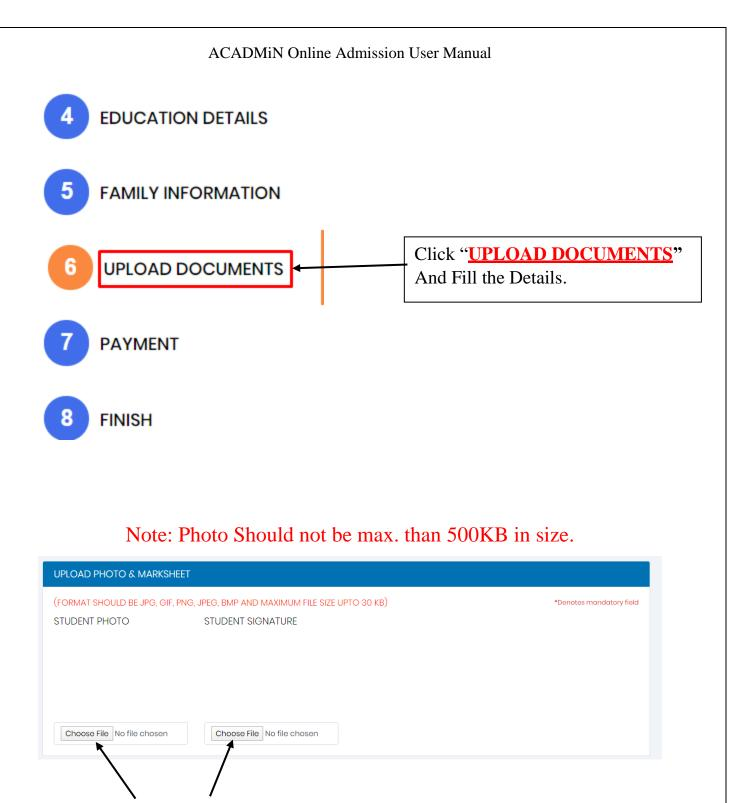
Enter All "Family (Father/Mother) Information" Details Below.

endar Session: 2	020 2020 - 2021 🔹		Form No: 2000000	
FAMILY INFORM	ATION			
		ļ	*Denotes mandatory field	
✓ (Ur	FATHER DETAILS (Unchecked if Single Parent is Applicable)		MOTHER DETAILS Ø (Unchecked if Single Parent is Applicable)	
FULL NAME: *	Name	FULL NAME: *	Name	
AGE:	Age	AGE:	Age	
EMAIL:	Email	EMAIL:	Email	
MOBILE No:	Mobile No	MOBILE No:	Mobile No	
QUALIFICATIO	Select Qualification	QUALIFICATIO	Select Qualification	

Enter All "Sibling Information" Details Below.

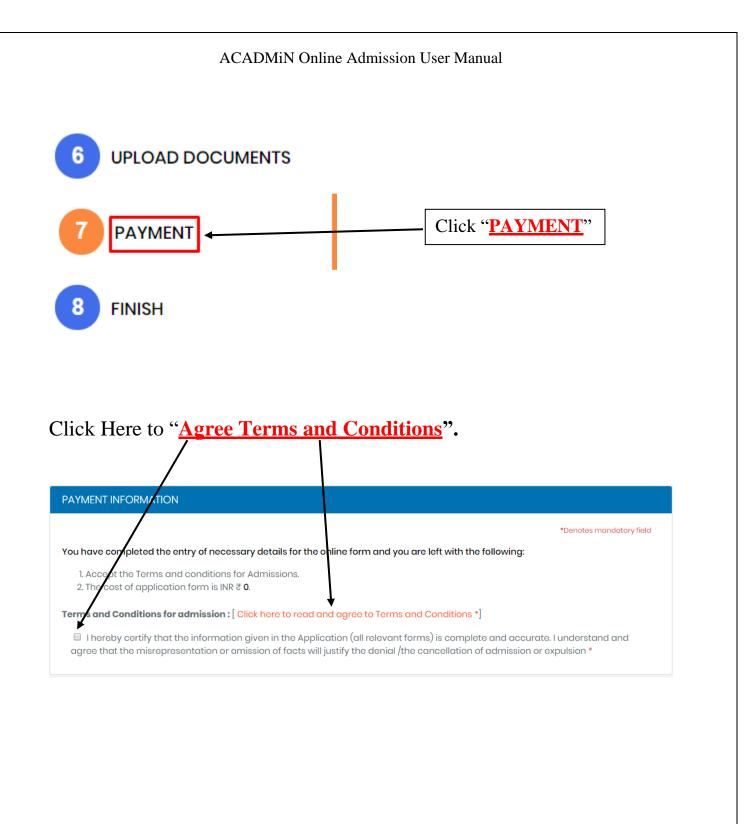
SIBLING	<u>ƏS DETAILS</u>					
TOTAL	NUMBER OF SIBLINGS *		ŧ			
No Of Siblings		INSTITUTE NAME Institute Name				
ENTER SIBLINGS DETAILS						
FULL NAME Full Name						
					SIBLING	NO
Sibling	g Number		Admission No/GR. No		Class Study In	
Ad	d					
VIEW S	BIBLINGS DETAILS					
Sr.No	No Of Siblings	Full Name	Institute Name	Admission No/GR. No	Class Study In	Delete
					Sc	ive And Continue

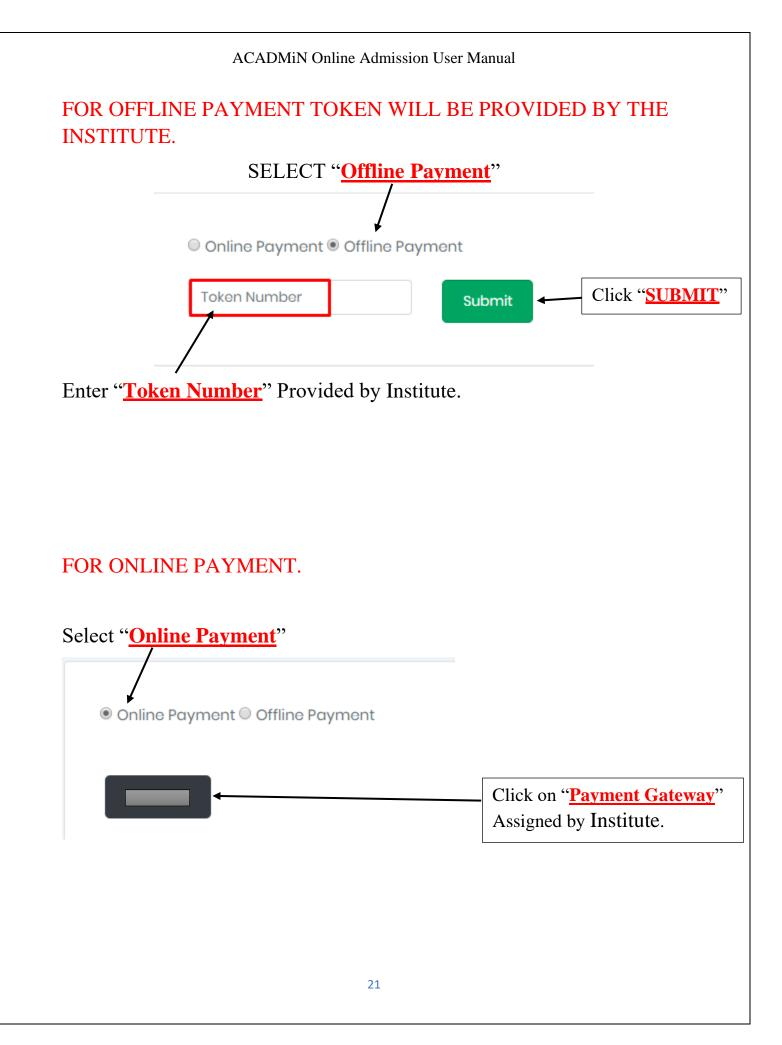
After Filling All the Details Click "SAVE And CONTINUE".



Click On "<u>CHOOSE FILE</u>" to Upload Photo.

After Uploading All the Photo Click "SUBMIT".





Note: Print the payment receipt if required else you may skip this step.

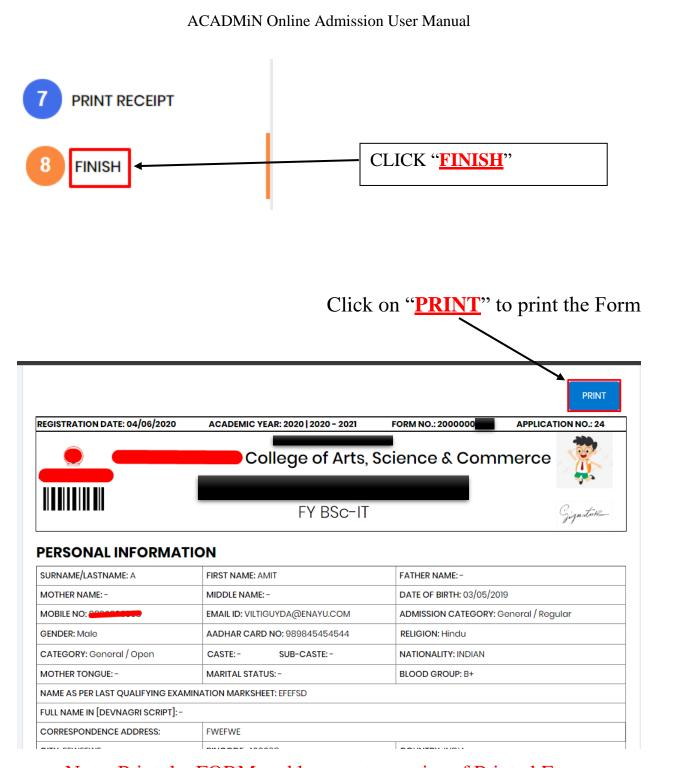
Print the "FORM RECEIPT"

PRINT FORM RECEIPT					
	PRINT				
	College of Arts, Science & Commerce				
APPLICATION NO: 24	FORM NO: 200000034				
FULL NAME: A AMIT					
(ACADEMIC YEAR/COURSE/BATCH): FY Bachelor of Science in Information Technology - (BSc-IT) (₹ 0.00)					
PAYMENT MODE: OFFLINE	TRANSACTION ID: -				
REGISTRATION DATE: 04/06/2020	AMOUNT PAID: 0				

Congratulations! You have successfully filled your admission form and made the payment of the form successfully.

Proceed to the last tab the 8th tab which is called as FINISH and obtain your final admission form.

The form is on the next tab, please click on the FINISH tab to get your final printout of the form.



Note: Print the FORM and keep extra copies of Printed Form.